



CLASSIC LCDS & LEDS

LCD MODULE SPECIFICATION

ITEM CODE FG240128B00-NSWBBW-51YN

SPECIFICATION ESTABLISHED DATE: 2017.04.19



ISSUED BY: 并本 CHECKED BY: 学说 APPROVED BY: 外说

COPYRIGHT © 2000 ~ 2015 FORDATA ELECTRONIC CO., LTD. ALL RIGHTS RESERVED

INDE	Х
------	---

CONTENTS	PAGE
DATASHEET STATEMENT	1
CODE SYSTEM	2
GENERAL SPECIFICATIONS	
FEATURES	
MECHANICAL SPECIFICATIONS	3
ABSOLUTE MAXIMUM RATINGS	
ELECTRONIC CHARACTERISTICS	
LCD PANEL CHARACTERISTICS	4
LED BACKLIGHT CHARACTERISTICS	4
LCD MODULE CHARACTERISTICS	
PINASSIGNMENT	5
BLOCK DIAGRAM	5
POWER SUPPLY DIAGRAM	
FONT MAP	6
MECHANICAL DRAWING	7
PACKING DETAILS	8

AMENDMENT RECORD

MARK	DATE	DESCRIPTION	ITEM	PAGE	APPROVED
1	2017.04	INITIAL ISSUED	ALL	ALL	- Et y R
	L				



CLOSSIC LCDS & LEDS

- 1. The following icons are absolutely designed by FORDATA independently in 2007-SEP. They are not in common use in the LCD industry yet but just used for marking out FORDATA products' characteristics quickly and simply without any special meaning. FORDATA reserves the composing right and copyright. No one else is allowed to adopt these icons without FORDATA's approval.
- 2. The ISO9001 logo used in this document is authorized by SGS (www.sgs.com). FORDATA had already successfully passed the strict and professional ISO9001:2000 Quality Management System Certification and got the certificate. (No.: CN07/00404)
- The technologies/techniques/crafts which denoted by the following icons are not exclusively owned by FORDATA but also shared by FORDATA's LCD strategic cooperators, however all these technologies/techniques/crafts have been finally confirmed by FORDATA's professional engineers and QC department.
- 4. As the difference in test standard and test conditions, also FORDATA's insufficient familiarity with the actual LCD using environment, all the referred information in this DATASHEET (including the icons) only have two functions:
 - 4.1: providing quick reference when you are judging whether or not the product meets your requirements.
 - 4.2: listing out definitely the tolerance.

FORDATA declares seriously: you should first test the corresponding sample(s) before signing the formal FORDATA SAMPLE APPROVAL document rather than consider this DATASHEET as the standard for judging whether or not the LCD meets your requirements. Once you instruct FORDATA to a mass-production without definite demand for providing sample before, FORDATA will disclaim all responsibility if the mass-production is proved not meeting with your requirements.

5. The sequence of the icons is random and doesn't indicate the importance grade.

6. Icons explanation







FORDATA is an integrated manufacturer of flat panel display (FPD). All above listed icons and words compses FORDATA's logo. From 2000, FORDATA supplies LCD module

From 2006, FORDATA supplies TN, HTN, STN, FSTN monochrome LCD panel From 2012, FORDATA supplies all kinds of LED backlight.



FAST RESPONSE TIME

This icon on the cover indicates the product is with high response speed; Otherwise not.



HIGH CONTRAST

This icon on the cover indicates the product is with high contrast; Otherwise not.



WIDE VIEWING SCOPE

This icon on the cover indicates the product is with wide viewing scope; Otherwise not.



RoHS COMPLIANCE

This icon on the cover indicates the product meets ROHS requirements; Otherwise not.



3TIMEs 100% QC EXAMINATION This icon on the cover indicates the product

has passed FORDATA's thrice 100% QC. Otherwise not.



VIcm = 3.0V

This icon on the cover indicates the product can work at 3.0V exactly; otherwise not.



PROTECTION CIRCUIT

This icon on the cover indicates the product is with protection circuit; Otherwise not.



LONG LIFE VERSION

This icon on the cover indicates the product is long life version (over 9K hours guaranteed); Otherwise not.



Anti UV VERSION

This icon on the cover indicates the product is against UV line. Otherwise not.



EASY OPERATION TEMPERATURE

This icon on the cover indicates the product can have good contrast on one driving voltage in indicated operation temperature range.



TWICE SELECTION OF LED MATERIALS This icon on the cover indicates the LED had passed FORDATA's twice strict selection which promises the

FORDATA's twice strict selection which promises the product's identical color and brightness; Otherwise not.



N SERIES TECHNOLOGY (2008 developed) FORDATA adopts new structure, new craft, new

technology and new materials inside both LCD module and LCD panel to improve the "RainBow"



1	2	3	4	5	6	—	7	8	9	10	11	12	—	13	14	15	16
F	С	08	01	Α	23	—	F	н	Y	Y	В	w	—	5	2	L	E

No.	REMARKS		D	ESCRIPTION	I	
1	COMPANY ABBRAVIATION	F = FORDATA				
2	STANDARD MODULE TYPE		pe standard LCD e standard LCD r	`	,	
2	Character (FC series)	08, 10, 12, 16, 20), 24, 40, = Chara	cter number Per I	ine	
3	Graphic (FG series)	80, 100, 120, 12	2, 128, 160 =	Row Dots Quant	ity	
4	Character (FC series)	01, 02, 04, = Cha	aracter Lines			
4	Graphic (FG series)	32, 64, 80, 128, 7	160 =Columr	n Dots Quantity		
5	Serial Number	A~Z which is dec	ided by the sizes	of viewing area		
6	Identifying Code	00~99 which is d	ecided by all the	other aspects for	the same viewing	area
7	Polarizer type	R = Positive Refl M = Positive Trai B = Super Black		NI NI C	e Transflective e Transmissive	
8	Backlight type	N = No Backlight L = Array Type LED Backlight S = Edge Type LED Backlight (Standard version) New! H = Edge Type LED Backlight (Long life span version) New! E = EL backlight without Invertor F = EL backlight with Invertor C = CCFL backlight without Invertor T = CCFL backlight with Invertor				
9	Backlight color	N = No BacklightY = Yellow-GreenW = WhiteR = RedA = AmberC = Blue-GreenB = BlueG = GreenQ = RedGreenBlue three color				
10	LCD panel type	T = TN G = Gray STN	H = HTN B = Blue ST	Y = Yello	ow-Green STN	
11	Viewing angle	B = Bottom 6:00	T = Top 12:00) R = Right	3:00 L = Let	t 9:00
12	Operation temperature range	W = -20°C ~ 70°C	ingle Supply Volta (Single Supply Vo Single Supply Volt	ltage) H = -20°C ~	0 [°] C (Dual Supply ∨ 70°C (Dual Supply 80°C (Dual Supply	Voltage)
			VIcm = 3.0V	VIcm = 3.3V	VIcm = 3.6V	VIcm = 5.0V
		VIed = Indicated Voltage*	Р	R	Х	Q
		Vied = 4.2V	Μ	G	D	К
13	Driving Voltage Code (This code was updated from 2015-JAN-1ST)	Vled = 3.0V	9	Α	3	4
		Vled = 3.3V	т	В	K	F
		Vled = 5.0V	8	С	2	5
		NO/EL/CCFL	1	Н	7	6
		0 = PIN1 LED-, PIN2 LED+ 1 = PIN15(17/19) LED+, PIN16(18/20) LED- 2 = PIN15(17/19) LED-, PIN16(18/20) LED+ 3 = PIN15(17/19) LED+, PIN16(18/20) NC 4 = PIN15(17/19) NC, PIN16(18/20) LED+ 5 = PINA LED+, PINK LED- 6 = No / EL / CCFL Backlight				
14	Backlight Connect Method	4 = PIN15(17/19 5 = PINA LED+,) NC, PIN16(18/2 PINK LED-			
14	Backlight Connect Method	4 = PIN15(17/19 5 = PINA LED+, 6 = No / EL / CCF) NC, PIN16(18/2 PINK LED-	0) LED+	Ifacturers	

Please refer INDICATED VOLTAGE of LED in Page4 and Page5.



2

AVAILABLE OPTIONS	CHARACTERISTICS	CODE	No.
DISPLAY FORMAT	240 Characters by 128 Lines	FG240128B00	1~6
POLARIZER OPTIONS	Negative Transmissive	N	7
BACKLIGHT TYPE OPTIONS	Edge Type LED Backlight (Standard version)	S	8
BACKLIGHT COLOR OPTIONS	White color	w	9
LCD PANEL OPTIONS	Blue STN	В	10
VIEWING ANGLE OPTIONS	6:00 (Bottom)	В	11
TEMPERATURE RANGE OPTIONS	-20°C ~ 70°C, Single Supply Voltage	w	12
SUGGESTED DRIVING VOLTAGE	VIcm = 5.0V VIed = 5.0V	5	13
SUGGESTED LED DRIVING MODE	PIN19: LED+, PIN20:LED-	1	14
CONTROLLER	RA6963(RAIO)+NT7086	Y	15
FONT MAP CODE	NO FONT SET	N	16
DRIVING DUTY	1/128	-	_
DRIVING BIAS	1/12	-	—

FEATURES

3

Please ask for datasheet of the mentioned controller from FORDATA or FORDATA's authorized distributors. You can find the related information including AC & DC characteristics, Write & Read Timing diagram, Instruction table and descriptions, DDRAM & CGRAM, Rest Function and so on from the datasheet of controller.

▲1 You can ask for the example of software program (C language) from FORDATA or FORDATA's authorized distributors.

MECHANICAL SPECIFICATIONS

OVERALL SIZE	144.0W x 104.0H	mm	THICKNESS	max 13.0	mm
VIEWING AREA	114.0W x 64.0H	mm	HOLE-HOLE	138.0W x 97.0H	mm
CHARACTER SIZE	—	mm	CHARACTER PITCH	—	mm
DOT SIZE	0.40W x 0.40H	mm	DOT PITCH	0.05W x 0.05H	mm

ABSOLUTE MAXIMUM RATINGS

ITEM	SYMBOL	CONDITION	MIN	ТҮР	МАХ	UNIT
POWER SUPPLY (LOGIC)	Vdd	25°C	-0.3	_	7.0	v
POWER SUPPLY (LCD)	V0	25 [°] C	Vdd -30	—	Vdd +0.3	v
INPUT VOLTAGE	Vin	25°C	-0.3	—	Vdd +0.3	v
OPERATING TEMPERATURE	Vopr	—	-20	—	70	°C
STORAGE TEMPERATURE	Vstg	_	-30	—	80	°C

ELECTRONIC CHARACTERISTICS^{*}

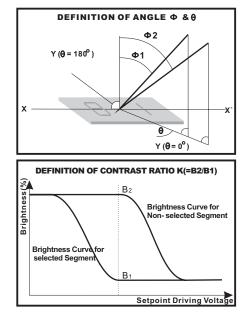
ICONS	ITEM	SYMBOL	CONDITION	MIN	ТҮР	MAX	UNIT					
	INPUT VOLTAGE	VIcm = Vdd	+5.0	4.7	5.0	5.5	v					
	SUPPLY CURRENT	Idd	Vdd=5V	_	29.0	_	mA					
		Vicd = (Vdd - V0)	-20 [°] C	17.3	_	17.5						
			Vlcd = (Vdd - V0)	VIcd = (Vdd - V0)				0°C	_	_	_]
	DRIVING VOLTAGE FOR LCD PANEL				25 [°] C	17.0	_	17.5	v			
		50 [°] C	_	_	_							
			70 [°] C	16.1	_	16.7						

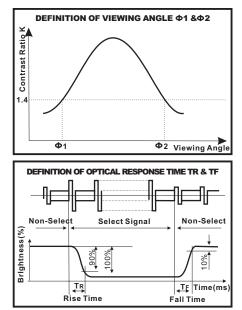
* All data are recorded from TEST REPORT #FSYP027800021



FOR ST	FOR STN/FSTN TYPE LCD Panel (TA=25°C, Vicd=5.0V ± 0.5V)							
ICONS	ITEM	SYMBOL	CONDITION	MIN	ТҮР	MAX	UNIT	
		Φ2-Φ1	K = 4	40		_	deg	
¶\$¢	VIEWINGANGLE	Θ	K=4	60	_		ueg	
НC	CONTRAST RATIO	К	—	6	—	—	-	
	RESPONSE TIME(RISE)	TR	—	_	150	250	ms	
	RESPONSE TIME(FALL)	TF	—	—	150	250	ms	

LCD CHARACTERISTICS





LED CHARACTERISTICS

ICONS	ITEM	SYMBOL	CONDITION	MIN	ТҮР	MAX	UNIT
	LED FORWARD VOLTAGE	Vf	25°C If = 75mA	2.75	—	3.1	v
	LED FORWARD CURRENT A2	lf	25 [°] C	_	75	—	mA
	LED REVERSE CURRENT	lr	25°C Vr=5.0V	_	—	50	μA
	LED COLOR RANGE	X coordinate	0	0.26	—	0.30	—
巻 = =巻	LED COLOR RANGE	Y coordinate	25 [°] C lf = 75mA	0.27	-	0.31	-
「「「「」」	LED BRIGHTNESS (WITHOUT LCD)	Lv	25 [°] C If = 75mA	_	410	—	cd/m ²
	LED BRIGHTNESS UNIFORMITY	Lvmin/Lvmax	25 [°] C If = 75mA	70	—	—	Ratio
	LED LIFE TIME 🔺 3	—	25°C If = 75mA	9K	—	—	Hours

▲2 请注意, 驱动背光考虑的是恒流而不是恒压. 所以, 这个数值非常重要!

YOUR ATTENTION: It is constant current (not constant voltage) that should be applied when driving LED backlight. Therefore, this data is very important!

*当工作温度高于25°C时, Ifm, Ifp和Pd必须降低;电流降低率是-0.36*5mA/°C(直流驱动),或-0.86*5mA/°C(脉冲驱动),功率降低率是-75*5mW/°C.

产品工作电流不能大于对应的工作条件温度Ifm或Ifpr的 60%. For operation above 25°C, The Ifm Ifp & Pd must be derated, the Curent derating is -0.36*5mA/°C for DC drive and -0.86*5 mA/°C for Pulse drive, the power dissipation is -75*5 mW/°C The product working current must not be more than 60% of the Ifm ir Ifp according to the working temperature.

▲3 如果您需要让背光连续不间断工作超过8小时,那么不建议您采用这款背光. 福德电子可以提供您长寿背光的解决方案.

If you want to drive the LED Backlight uninterruptedly over 8hours, this version is not suggested.

Please consult long life design solution from FORDATA or FORDATA's authourized distributors.



CLOSSIC LCDS & LEDS

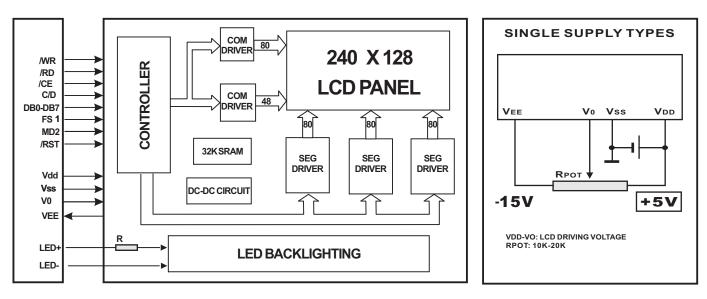
4

POWER SUPPLY DIAGRAM

PIN	SYMBOL	DESCRIPTION	REMARKS
1	Vee	Negative voltage output	-15.0V
2	Vss	Power supply for LCM	
3	Vdd	Power supply for LCM	5.0V
4	V0	Contrast Adjust	
5	WR	Data Write	
6	RD	Data Read	
7	CE	Chip Enable	
8	C/D	Command/Data Select	
9	RST	Reset Signal	
10	DB0	Data bus line	
11	DB1	Data bus line	
12	DB2	Data bus line	
13	DB3	Data bus line	
14	DB4	Data bus line	
15	DB5	Data bus line	
16	DB6	Data bus line	
17	DB7	Data bus line	
18	FS	Font Selection	
19	LED+	Power supply for BKL	5.0V
20	LED-	Power supply for BKL	

5

BLOCK DIAGRAM





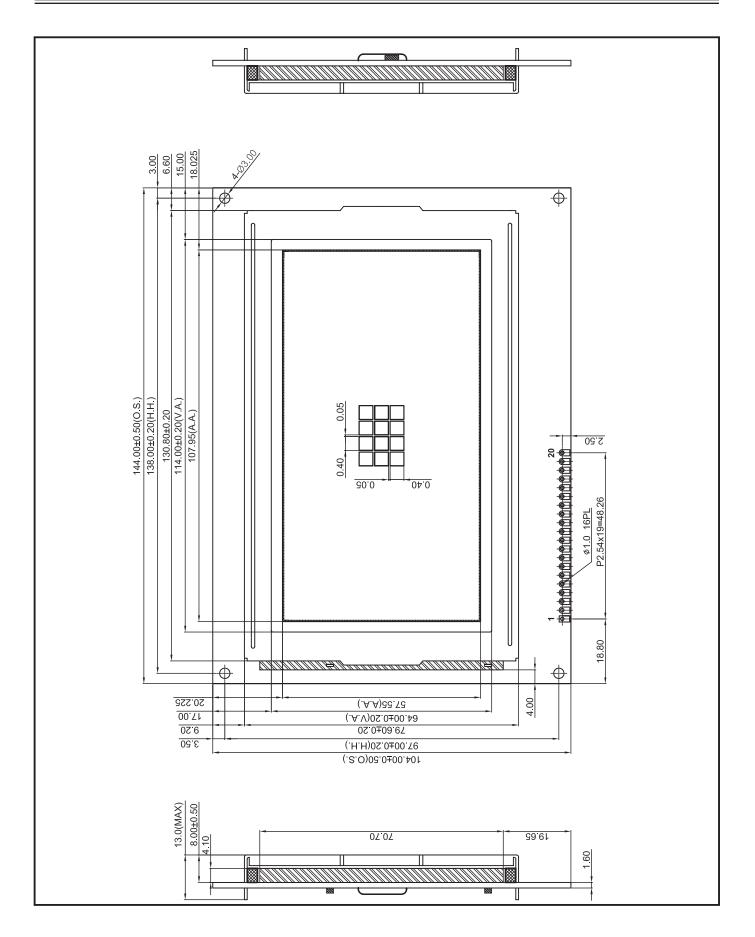
CLOSSIC LCDS & LEDS

ROM Code 0101

MS B/	0	1	2	3	4	5	6	7	8	9	А	В	С	\square	E	F
0																
1																
2																
3																
4																
5																
6																
7																

Classic LCDS & LEDS







Classic LCDS & LEDS

7

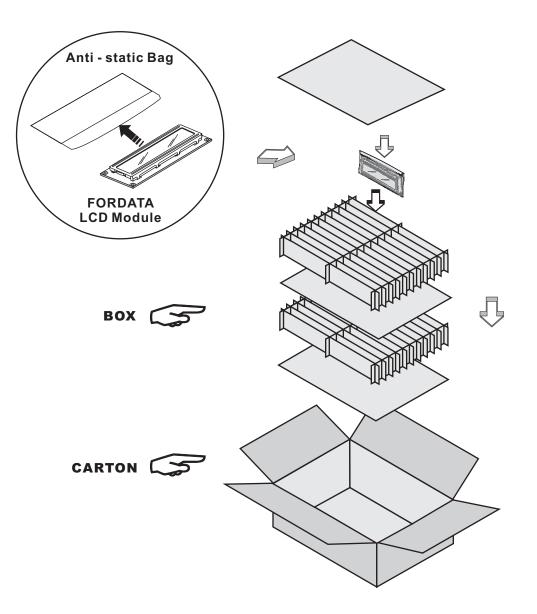
PACKING DETAILS

FULL-SIZED PACKAGE
16 PCS/BOX
8 BOXES/CARTON
128 PCS/CARTON
19.00 KGS/CTN(G.W.)
0.054 M ³ /CARTON

HALF-SIZED PACKAGE
16 PCS/BOX
4 BOXES/CARTON
64 PCS/CARTON
10 KGS/CTN(G.W.)
0.027 M ³ /CARTON

PACKING DECLARATION

- 1. This packaging information is for reference only. The actual information is subject to the actual packaging. Especially for packaging of LCL, tolerances may exist.
- FORDATA will not be responsible for quality problems caused by unnormal transportation conditions (including but not limited to climate factors or human factors, such as improper handling).





CLOSSIC LCDS & LEDS