

## CLM1B-BKW/GKW: PLCC2 1 IN 1 SMD LED



#### **PRODUCT DESCRIPTION**

SMD LEDs is packaged in the industry • standard package. These LEDs have high reliability performance and are • designed to work under a wide range of environmental conditions. This high reliability feature makes them ideally suited to be used under illumination application conditions.

Its wide viewing angle makes these LEDs ideally suited for channel letter, or . general backlighting and illumina-tion . applications. The flat top emitting surface makes it easy for these LEDs to mate with light pipes.

## FEATURES

- Size (mm): 3.2 X 2.8
- Color and Typical Dominant Wavelength: Blue (470nm) Green (527nm)
- Luminous Intensity (mcd) CLM1B-BKW:(355-900) CLM1B-GKW:(1800-3550)
- Lead Free
- RoHS Compliant

#### **APPLICATIONS**

- Channel Letter
- Architectural Lighting

Cree LED / 4400 Silicon Drive / Durham, NC 27703 USA / +1.919.313.5330 / www.cree-led.com

## ABSOLUTE MAXIMUM RATINGS (T<sub>A</sub> = 25°C)

Items	Color	Symbol	Absolute Maximum Rating	Unit
Forward Current	Blue/Green	I <sub>F</sub>	35	mA
Peak Forward Current Note 1	Blue/Green	I <sub>FP</sub>	100	mA
Reverse Voltage	Blue/Green	V <sub>R</sub>	5	V
Devue Dississation	Blue	P <sub>D</sub>	129.5	mW
Power Dissipation	Green	P <sub>D</sub>	126	mW
Operation Temperature	Blue/Green	T <sub>opr</sub>	-40 ~ +100	°C
Storage Temperature	Blue/Green	T <sub>stg</sub>	-40 ~ +100	°C
Junction Temperature	Blue/Green	Tj	110	°C
lunction (Ambient	Blue	R <sub>thja</sub>	350	°C/W
Junction/Ambient	Green	R <sub>THJA</sub>	450	°C/W
	Blue	R <sub>thjs</sub>	200	°C/W
Junction/Solder Point	Green	R <sub>THJS</sub>	300	°C/W

#### Note:

1. Pulse width  $\leq 0.1$  msec, duty  $\leq 1/10$ .

## **TYPICAL ELECTRICAL & OPTICAL CHARACTERISTICS** ( $T_A = 25^{\circ}C$ )

Characteristics	Color	Symbol	Condition	Unit	Minimum	Typical	Maximum
Famural Veltaria	Blue	V <sub>F</sub>	I <sub>F</sub> = 20 mA	V		3.0	3.7
Forward Voltage	Green	V <sub>F</sub>	I <sub>F</sub> = 20 mA	V		2.9	3.6
Reverse Current	Blue/Green	I <sub>R</sub>	V <sub>R</sub> = 5 V	μA			10
	Blue	$\lambda_{D}$	I <sub>F</sub> = 20 mA	nm	460	470	475
Dominant Wavelength	Green	$\lambda_{D}$	I <sub>F</sub> = 20 mA	nm	520	527	540
	Blue	l <sub>v</sub>	I <sub>F</sub> = 20 mA	mcd	355	500	
Luminous Intensity	Green	l <sub>v</sub>	I <sub>F</sub> = 20 mA	mcd	1800	2400	

\* Continuous reverse voltage can cause LED damage.

## **INTENSITY BIN LIMIT**

Blue (20 mA) - CLM1B-BKW			Green (20 mA) - CLM1B-GKW			
Bin Code	Min.(mcd)	Max.(mcd)	Bin Code	Min.(mcd)	Max.(mcd)	
Tb	355	450	Xa	1800	2240	
Ua	450	560	Xb	2240	2800	
Ub	560	710	Ya	2800	3550	
Va	710	900				

\* Tolerance of measurement of luminous intensity is ±10%

## **COLOR BIN LIMIT**

Blue (20 mA) - CLM1B-BKW			Green (20 mA) - CLM1B-GKW			
Bin Code	Min.(nm)	Max.(nm)	Bin Code	Min.(nm)	Max.(nm)	
B3	460	465	G7	520	525	
B23	462.5	467.5	G23	522.5	527.5	
B4	465	470	G8	525	530	
B45	467.5	472.5	G45	527.5	532.5	
B5	470	475	G9	530	535	
			G67	532.5	537.5	
			Ga	535	540	

\* Tolerance of measurement of dominant wavelength is ±1 nm

## **ORDER CODE TABLE**

Color Kit Number		Luminous Intensity (mcd)		Dominant Wavelength			
Color	Kit Nulliber	Min. Max.		Color Bin	Min. (nm)	Color Bin	Max. (nm)
Blue	CLM1B-BKW-CTbVa353	355	900	B3	460	B5	475
Blue	CLM1B-BKW-CUaVa453	450	900	B4	465	B5	475

Color	Color Kit Number		Luminous Intensity (mcd)		Dominant Wavelength			
COIOI	Kit Nullibei	Min. Max.		Color Bin	Min. (nm)	Color Bin	Max. (nm)	
Green	CLM1B-GKW-CXaYa7a3	1800	3550	G7	520	Ga	540	
Green	CLM1B-GKW-CXbYa793	2240	3550	G7	520	G9	535	

#### Notes:

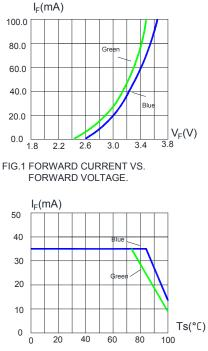
The above kit numbers represent order codes that include multiple intensity-bin and color-bin codes. Only one intensity-bin code and one color-bin code will be shipped on each bulk. Single intensity-bin code and single color-bin codes will not be orderable.

Please refer to the HB LED Lamp Reliability Test Standards document for reliability test conditions.

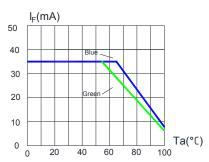
• Please refer to the HB LED Lamp Soldering & Handling document for information about how to use this LED product safely.

## **GRAPHS**

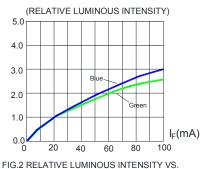
The data below are collected from statistical figures that do not necessarily correspond to the actual parameters of each single LED. Hence, these data will be changed without further notice.











FORWARD CURRENT

(RELATIVE LUMINOUS INTENSITY)

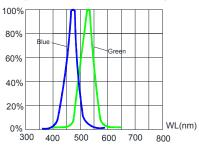
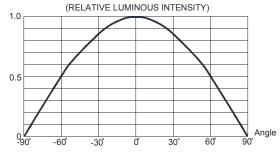


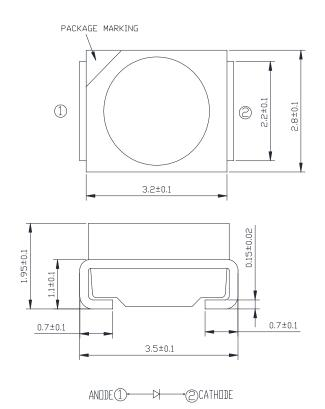
FIG.4 RELATIVE LUMINOUS INTENSITY VS. WAVELENGTH.





## **MECHANICAL DIMENSIONS**

All dimensions are in mm.



### NOTES

#### **RoHS Compliance**

The levels of RoHS restricted materials in this product are below the maximum concentration values (also referred to as the threshold limits) permitted for such substances, or are used in an exempted application, in accordance with EU Directive 2011/65/EC (RoHS2), as implemented January 2, 2013. RoHS Declarations for this product can be obtained from your Cree LED representative or from the Product Ecology section of the Cree LED website.

#### **Vision Advisory**

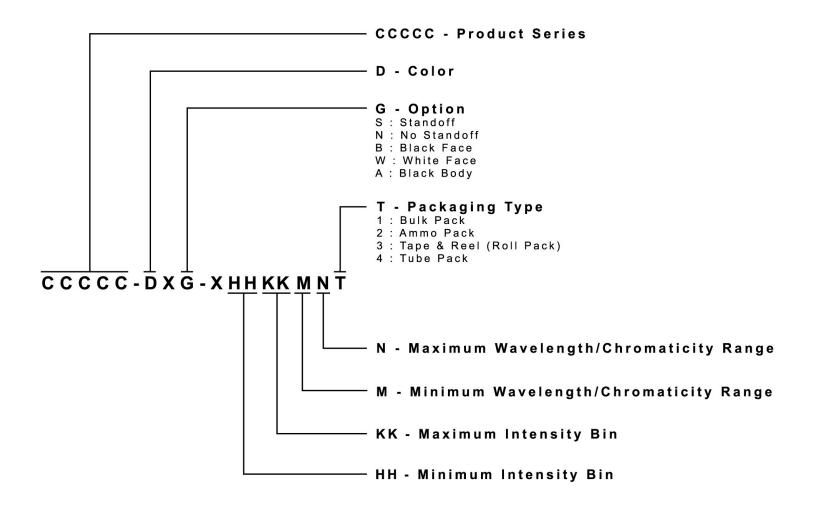
WARNING: Do not look at an exposed lamp in operation. Eye injury can result.

# 

## **KIT NUMBER SYSTEM**

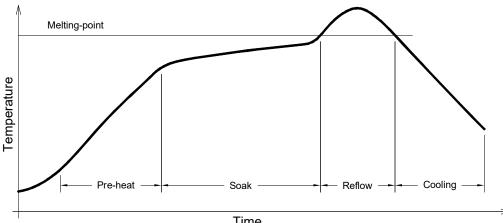
Cree LED lamps are tested and sorted into performance bins. A bin is specified by ranges of color, forward voltage, and brightness. Sorted LEDs are packaged for shipping in various convenient options.

Cree LEDs are sold by order codes in combinations of bins called kits. Order codes are configured in the following manner:



#### **REFLOW SOLDERING**

- The CLM1B-BKW/GKW is rated as a MSL 5a product. .
- The recommended floor life out of bag is 24hrs. .
- The temperature profile is as below. •

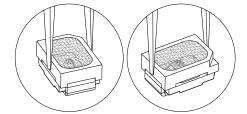




#### Use only with CLM1B-BKW/GKW

Solder
Average ramp-up rate = 4°C/s max
Preheat temperature = 150°C ~200°C
Preheat time = 120s max
Ramp-down rate = 6°C/s max
Peak temperature = 235°C max
Time within 5°C of actual Peak Temperature = 10s max
Duration above 217°C is 45s max

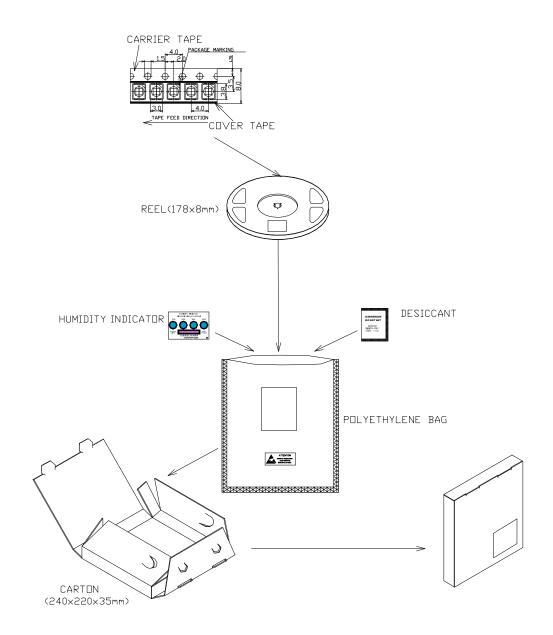
- The packaging sizes of these SMD products are very small and the resin is still soft after solidification. Users are required to handle • with care. Never touch the resin surface of SMD products.
- · To avoid damaging the product's surface and interior device, it is recommended to choose a special nozzle to pick up the SMD products during the process of SMT production. If handling is necessary, take special care when picking up these products. The following method is necessary:
- Please refer to the HB LED Lamp Soldering & Handling document for information about how to use this LED product safely. •





## PACKAGING

- · The LEDs are packed in cardboard boxes after packaging in normal or anti-electrostatic bags.
- Cardboard boxes will be used to protect the LEDs from mechanical shock during transportation.
- The boxes are not water resistant, and they must be kept away from water and moisture.
- The reel pack is applied in SMD LED.
- Max 2000 pcs per reel.



# **Mouser Electronics**

Authorized Distributor

Click to View Pricing, Inventory, Delivery & Lifecycle Information:

Cree LED:

CLM1B-GKW-CXaYa7a3 CLM1B-BKW-CUaVa453 CLM1B-GKW-CXbYa793 CLM1B-BKW-CTbVa353