TGS 3870-B00 - for the detection of both Methane and Carbon Monoxide

Features:

- * Miniature size and low power consumption
- * High sensitivity and selectivity to both methane and carbon monoxide (CO)
- * Low sensitivity to alcohol vapor
- * Long life and low cost

TGS 3870-B00 is a micro-bead type semiconductor gas sensor for the detection of both methane and carbon monoxide. Using a micro-bead gas sensing structure, both methane and carbon monoxide can be detected with a single sensor element by periodic application of two different heater voltages (high and low). Miniaturization of the gas sensing bead results in a heater power consumption of only 38mW (average).

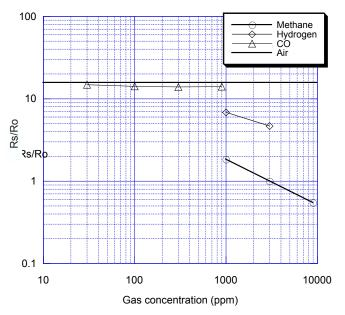
TGS 3870-B00 has low sensitivity to alcohol vapors (a typical interference gas in the residential environment) and has high durability, making the sensor ideal for consumer market gas alarms.

The figure below represents typical sensitivity characteristics, all data having been gathered at standard test conditions (see reverse side of this sheet). The Y-axis is indicated as sensor resistance ratio (Rs/Ro) which is defined as follows:

Rs = Sensor resistance in displayed gases at various concentrations

Ro = Sensor resistance in 3000ppm of methane

Sensitivity Characteristics (methane):



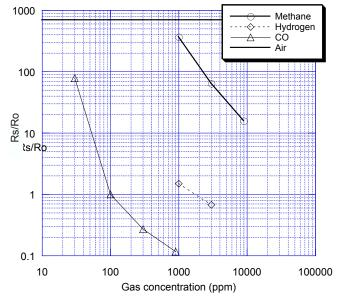
Applications:

* Combination methane and carbon monoxide detectors

The figure below represents typical sensitivity characteristics, all data having been gathered at standard test conditions (see reverse side of this sheet). The Y-axis is indicated as sensor resistance ratio (Rs/Ro) which is defined as follows:

Rs = Sensor resistance in displayed gases at various concentrations Ro = Sensor resistance in 100ppm of CO

Sensitivity Characteristics (CO):



IMPORTANT NOTE: OPERATING CONDITIONS IN WHICH FIGARO SENSORS ARE USED WILL VARY WITH EACH CUSTOMER'S SPECIFIC APPLICATIONS. FIGARO STRONGLY RECOMMENDS CONSULTING OUR TECHNICAL STAFF BEFORE DEPLOYING FIGARO SENSORS IN YOUR APPLICATION AND, IN PARTICULAR, WHEN CUSTOMER'S TARGET GASES ARE NOT LISTED HEREIN. FIGARO CANNOT ASSUME ANY RESPONSIBILITY FOR ANY USE OF ITS SENSORS IN A PRODUCT OR APPLICATION FOR WHICH SENSOR HAS NOT BEEN SPECIFICALLY TESTED BY FIGARO.





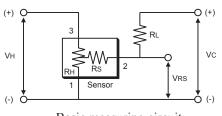
Basic Measuring Circuit:

The sensor requires two voltage inputs: heater voltage (V_H) and circuit voltage (V_C). The sensor has three pins: Pin #3--heater (+), Pin #2--sensor electrode (+), and Pin #1--common (-). To maintain the sensing element at specific temperatures which are optimal for sensing two different gases, heater voltages of 0.9V and 0.2V are alternately applied between pins #1 and #3 during a 20 second heating cycle.

Circuit voltage (Vc) is applied between both ends of the sensor (Rs) and a load resistor (RL), which are connected in series, to allow measurement of voltage (VRS).

Circuit voltage (Vc) should be applied only at the moment when the signal is taken from the sensor.

Please refer to the document "Technical Information for TGS3870-B00" for details regarding the timing and application of Vc and VH.



Basic measuring circuit

Caution: Do <u>not</u> apply a constant circuit voltage (5.0V) or the sensor would not exhibit its specified characteristics.

Specifications:

Model number			TGS3870-B00	
Sensing principle			MOS type	
Standard package			Plastic base and metal can	
Target gases			Methane and Carbon Monoxide	
Typical detection range			Methane 500 ~ 12,500ppm Carbon monoxide 50~1,000ppm	
Standard circuit conditions	Heater voltage	Vн	VHH = 0.9V±3% for 5 sec. VHL = 0.2V±3% for 15sec.	
	Circuit voltage	Vc	5.0±0.2V DC pulse (refer to Technical Information for TGS3870-B00)	
	Load resistance	RL	variable (>0.75kΩ)	
Electrical characteristics under standard test conditions	Heater resistance	Rн	$3\Omega\pm0.3\Omega$ at room temp.	
	Heater power consumption	Рн	120mW	Vнн = 0.9V DC
			11mW	VHL = 0.2V DC
			38mW	average
	Sensor resistance	Rs	$0.35k\Omega$ ~3.5k Ω in 3000ppm methane	
			1.8kΩ~24kΩ in 150ppm CO	
	Sensitivity (change ratio of Rs)	β	0.50~0.65	Rs (3000ppm CH4) Rs (1000ppm CH4)
			0.1~0.6	Rs (300ppm CO) Rs (150ppm CO)
Standard test conditions	Test gas conditions		Target gas in air at 20±2°C, 65±5%RH	
	Circuit conditions		$V_{HH} = 0.9V\pm 2\% \text{ for 5 sec.}$ $V_{HL} = 0.2V\pm 2\% \text{ for 15 sec.}$ $V_{C} = 5.0\pm 0.02V \text{ DC pulse}$ (refer to Technical Information for TGS3870-B00)	
	Conditioning period before test		≥5 days	

The value of power dissipation (Ps) can be calculated by utilizing the following formula:

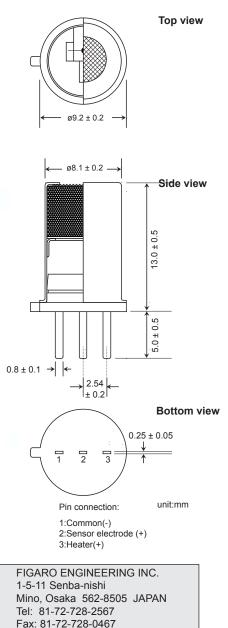
 $Ps = (V_{RS})^2$

Sensor resistance (Rs) is calculated with a measured value of V_{RS} by using the following formula:

$$R_{\rm S} = \frac{(V_{\rm RS} - 0.5V_{\rm H})}{(V_{\rm C} - V_{\rm RS})} \times R_{\rm L}$$

All sensor characteristics shown in this brochure represent typical characteristics. Actual characteristics vary from sensor to sensor. The only characteristics warranted are those in the Specification table above.

Structure and Dimensions:



email: figaro@figaro.co.jp www.figaro.co.jp