# IES-3080/3062 Series

# Industrial 8-port managed Ethernet switch

### Features

- Fastest Redundant Ethernet Ring: **O-Ring** (recovery time < 10ms over 250 units of connection)
- **Open-Ring** supports the other vendor's ring technology in open architecture
- **O-RSTP** supports applications with complex topology
- STP/RSTP/MSTP supported
- Support PTP Client (Precision Time Protocol) clock synchronization
- IGMP v2/v3 (IGMP snooping support) for filtering multicast traffic
- Port Trunking for easy of bandwidth management
- SNMP v1/v2c/v3 support for secured network management
- RMON for traffic monitoring
- Support LLDP protocol
- Port lock to prevent access from unauthorized MAC address
- Event notification through Syslog, Email, SNMP trap, and Relay Output
- Windows utility (Open-Vision) support centralized management and configurable by Web-based , Telnet, Console, CLI
- Complete combination of 10/100Base-T(X), 100Base-FX, 1000Base-T, 1000Base-SX, and 1000Base-LX ports
- Rigid IP-30 housing design
- DIN-Rail and wall mounting enabled



#### Introduction

IES-3080 / IES-3062 series are managed Redundant Ring Ethernet switches with 6x10/100Base-T(X) and 2x10/100Base-T(X), 100Base-FX, 1000Base-T, 1000Base-SX or 1000Base-LX ports. With complete support of Ethernet Redundancy protocol, O-Ring (recovery time < 10ms over 250 units of connection), Open-Ring, O-RSTP and MSTP/RSTP/STP (IEEE 802.1s/w/D) can protect your mission-critical applications from network interruptions or temporary malfunctions with its fast recovery technology. Another Open-Ring technology is also supported which can applied for other vendor's proprietary ring. IES-3080 / IES-3062 series can be managed centralized and convenient by a powerful windows utility — Open-Vision. In addition, the wide operating temperature range from  $-40^{\circ}$ C to  $70^{\circ}$ C can satisfy most of operating environment. Therefore, the switch is one of the most reliable choice for highly-managed Fiber Ethernet application.

Company Information

2011 Product Overview

Vertical Market Applications

Industrial Ethernet Switch

Industrial Media Converter

Industrial Device Server

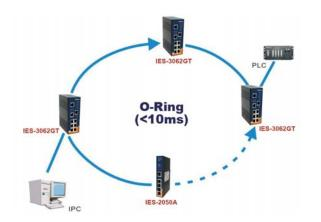
Industrial Wireless Access Point

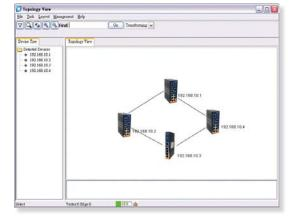
Industrial Cellular VPN Router

Industrial USB-Over-IP Server

## **Open-Vision**

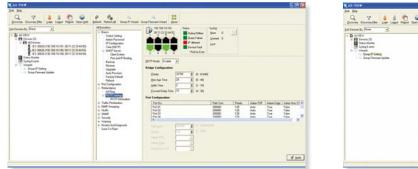
ORing's switches are intelligent switches. Different form other traditional redundant switches, ORing provides a set of Windows utility **(Open-Vision)** for user to manage and monitor all of industrial Ethernet switches on the industrial network.





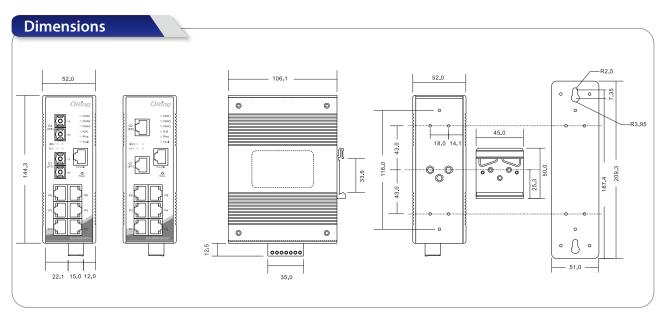
Network connection

Topology View



par 149 <u>Server</u> the server the

Monitoring and Configuration interface



(Unit=mm)

Designed for Rugged Excellence 1-

1-85

Network Management Utility

# Specifications

ORing Switch Model		IES-3080	IES-3062GT	IES-3062FX-MM	IES-3062FX-SS	IES-3062GF-MM	IES-3062GF-SS	
Physical Ports				,				
10/100Base-T(X) Ports in RJ45 Auto MDI/MDIX		8	б	6	6	6	6	
10/100/1000Base-T(X) Ports in RJ45 Auto MDI/MDIX		-	2	-	-	-	-	
	Fiber Ports Number	-	-	2	2	2	2	
	Fiber Ports Standard	-	-	100Base-FX	100Base-FX	1000Base-SX	1000Base-LX	
	Fiber Mode	-	-	Multi-mode	Single-mode	Multi-mode	Single-mode	
	Fiber Diameter (µm)	-	-	62.5/125 μm 50/125 μm	9/125 μm	62.5/125 μm 50/125 μm	9/125 μm	
	Fiber Optical Connector	-	-	SC	SC	SC	SC	
Fiber Ports Specifications	Typical Distance (km)	-	-	2 km	30 km	0.55 km	10 km	
	Wavelength (nm)	-	-	1310 nm	1310 nm	850 nm	1310 nm	
	Max. Output Optical Power (dBm)	-	-	-14 dBm	-8 dBm	-4 dBm	-3 dBm	
	Min. Output Optical Power (dBm)	-	-	-23.5 dBm	-15 dBm	-9.5 dBm	-9.5 dBm	
	Max. Input Optical Power (Saturation)	-	-	0 dBm	0 dBm	0 dBm	-3 dBm	
	Min. Input Optical Power (Sensitivity)	-	-	-31 dBm	-34 dBm	-18 dBm	-20 dBm	
	Link Budget (dB)	-	-	7.5 dB	19 dB	8.5 dB	10.5 dB	
Technology								
Ethernet Standards		IEEE 802.3ab for 1000Base-T IEEE 802.3ad for LACP (Link Aggregation Control Protocol ) IEEE 802.3x for Flow control IEEE 802.1D for STP (Spanning Tree Protocol) IEEE 802.1p for COS (Class of Service) IEEE 802.1Q for VLAN Tagging IEEE 802.1w for RSTP (Rapid Spanning Tree Protocol) IEEE 802.1s for MSTP (Multiple Spanning Tree Protocol) IEEE 802.1x for Authentication						
MAC Table		8192 MAC addresses						
Priority Queues		4						
Processing		Store-and-Forward						
Switch Properties		Switching latency : 7 μs Switching bandwidth : 5.2Gbps Max. Number of Available VLANs : 4096 IGMP multicast groups : 1024 Port rate limiting : User Define						
Security Feature		Enable/disable ports, MAC based port security Port based network access control (802.1x) VLAN (802.1q) to segregate and secure network traffic Supports Q-in-Q VLAN for performance & security to expand the VLAN space Radius centralized password management SNMPV1/V2c/V3 encrypted authentication and access security						
Software Features		STP/RSTP/MSTP (IEEE 802.1D/w/s) Redundant Ring (0-Ring) with recovery time less than 10ms over 250 units TOS/Diffserv supported Quality of Service (802.1p) for real-time traffic VLAN (802.10) with VLAN tagging and GVRP supported IGMP Snooping for multicast filtering Port configuration, status, statistics, monitoring, security SNTP for synchronizing of clocks over network Support <b>PTP Client</b> (Precision Time Protocol) clock synchronization DHCP Server / Client support Port Trunk support MVR (Multicast VLAN Registration) support						

Company Information

2011 Product Overview

Vertical Market Applications

Industrial Ethernet Switch

Industrial Media Converter

Industrial Device Server

Industrial Wireless Access Point

Industrial Cellular VPN Router

Industrial USB-Over-IP Server

Network Redundancy	O-Ring Open-Ring O-RSTP STP				
Warning / Monitoring System	RSTP MSTP Relay output for fault event alarming Syslog server / client to record and view events Include SMTP for event warning notification via email Event selection support				
RS-232 Serial Console Port	RS-232 in RJ45 connector with console cable. Baud rate setting: 9600bps, 8, N, 1				
LED Indicators					
Power Indicator	Green : Power LED x 3				
R.M. Indicator	Green : Indicates that the system is operating in O-Ring Master mode				
O-Ring Indicator	Green : Indicates that the system is operating in O-Ring mode				
Fault Indicator	Amber : Indicates unexpected events occurred				
10/100Base-T(X) RJ45 Port Indicator	Green for port Link/Act. Amber for Duplex/Collision				
10/100/1000Base-T(X) / Fiber Port Indicator	Green for port Link/Act. Amber for 100Mbps indicator				
Fault contact					
Relay	Relay output to carry capacity of 1A at 24VDC				
Power					
Redundant Input Power	Triple DC inputs. 12~48VDC on 7-pin terminal block, 12~45VDC on power jack				
Power Consumption (Typ.)	5 Watts 8 Watts 9 Watts 9 Watts 7 Watts 7 Watts				
Overload Current Protection	Present				
Reverse Polarity Protection	Present on terminal block				
Physical Characteristics					
Enclosure	IP-30				
Dimensions (W x D x H)	52(W)x106.1(D)x144.3(H) mm (2.05x4.18x5.68 inch.)				
Weight (g)	710 g 722 g 735 g 735 g 740 g 740 g				
Environmental					
Storage Temperature	-40 to 85°C (-40 to 185°F)				
Operating Temperature	-40 to 70°C (-40 to 158°F)				
Operating Humidity	5% to 95% Non-condensing				
Regulatory Approvals					
EMI	FCC Part 15, CISPR (EN55022) class A				
EMS	EN61000-4-2 (ESD), EN61000-4-3 (RS), EN61000-4-4 (EFT), EN61000-4-5 (Surge), EN61000-4-6 (CS), EN61000-4-8, EN61000-4-11				
Shock	IEC60068-2-27				
Free Fall	IEC60068-2-32				
Vibration	IEC60068-2-6				
Safety	EN60950-1, UL508(E331061)				
MTBF (Hours) (MIL-HDBK-217F2, GB, GC, 25°C)	324,409 287,493 259,309 259,906 268,222 268,860				
Warranty	5 years				

Ordering Information					
Code Definition	10/100Base-T(X) Port Number	Additional Port Number	Additional Port Type	Fiber Optical Mode	Fiber Optical Connector
Option	- <b>08:</b> 8 ports - <b>06:</b> 6 ports	- 0: 0 port - 2: 2 ports	- GT: 10/100/1000Base-T(X) - FX: 100Base-FX - GF: 1000Base-X	- <b>MM:</b> Multi-mode - <b>SS:</b> Single-mode	- SC: SC connector
	Model Name	Description			

	Model Name	Description	
Available Model	IES-3080	Industrial 8-port managed Ethernet switch with 8x10/100Base-T(X)	
	IES-3062GT	Industrial 8-port managed Ethernet switch with 6x10/100Base-T(X) and 2x10/100/1000Base-T(X)	
	IES-3062FX-MM-SC	Industrial 8-port managed Ethernet switch with 6x10/100Base-T(X) and 2x100Base-FX, multi-mode, 2km/1310nm, SC connector	
	IES-3062FX-SS-SC	Industrial 8-port managed Ethernet switch with 6x10/100Base-T(X) and 2x100Base-FX, single-mode, 30km/1310nm, SC connector	
	IES-3062GF-MM-SC	Industrial 8-port managed Ethernet switch with 6x10/100Base-T(X) and 2x1000Base-SX, multi-mode, 550m/850nm, SC connector	
	IES-3062GF-SS-SC	Industrial 8-port managed Ethernet switch with 6x10/100Base-T(X) and 2x1000Base-LX, single-mode, 10km/1310nm, SC connector	
Packing List • IES-3080 / 3062 series • DIN-Rail Kit • Wall-mount Kit • Console Cable • ORing Tool CD • Quick Installation Guide		<ul> <li>Optional Accessories (Can be purchased separately)</li> <li>Open-Vision M500, Powerful Network Management Windows Utility Suite, 500 IP devices</li> <li>DR-45 series, 45W DIN-Rail power supply</li> <li>DR-75 series, 75W DIN-Rail power supply</li> <li>DR-120 series, 120W DIN-Rail power supply</li> <li>PAA-121000, 12VDC/1000mA 12W Power Adapter with universal 100 to 240VAC input, US plug</li> <li>PAE-121000, 12VDC/1000mA 12W Power Adapter with universal 100 to 240VAC input, EU plug</li> </ul>	

- Console CableORing Tool CDQuick Installation Guide