

TGPS-9084GT-M12 Series

EN50155 12-port managed Gigabit PoE Ethernet switch with 8x10/100/1000Base-T(X)

P.S.E. ports and 4x10/100/1000Base-T(X), M12 connector

Features

- Leading EN50155-compliant Ethernet switch for rolling stock application
- Support O-Ring (recovery time < 30ms over 250 units of connection) and MSTP(RSTP/STP compatible) for Ethernet Redundancy
- > Open-Ring support the other vendor's ring technology in open architecture
- O-Chain allow multiple redundant network rings
- Support standard IEC 62439-2 MRP (Media Redundancy Protocol) function
- Supports IEEE 802.3at compliant PoE and total power budget is 120Watts (-24V model) / 240Watts with maximum 30Watts per port
- Support PoE scheduled configuration and PoE auto-ping check function
- Support IEEE 1588v2 clock synchronization
- Support IPV6 new internet protocol version
- Support Modbus TCP protocol
- Support IEEE 802.3az Energy-Efficient Ethernet technology
- Provided HTTPS/SSH protocol to enhance network security
- Support SMTP client
- Support IP-based bandwidth management
- Support application-based QoS management
- Support Device Binding security function
- Support DOS/DDOS auto prevention
- ➤ IGMP v2/v3 (IGMP snooping support) for filtering multicast traffic
- Support SNMP v1/v2c/v3 & RMON & 802.1Q VLAN Network Management
- Support ACL, TACACS+ and 802.1x User Authentication for security
- Supports 9.6K Bytes Jumbo Frame
- Multiple notification for warning of unexpected event
- Web-based ,Telnet, Console (CLI), and Windows utility (Open-Vision) configuration
- Support LLDP Protocol
- Built-in 2 sets of bypass ports (-BP2 model)
- > Wall mounting enabled



















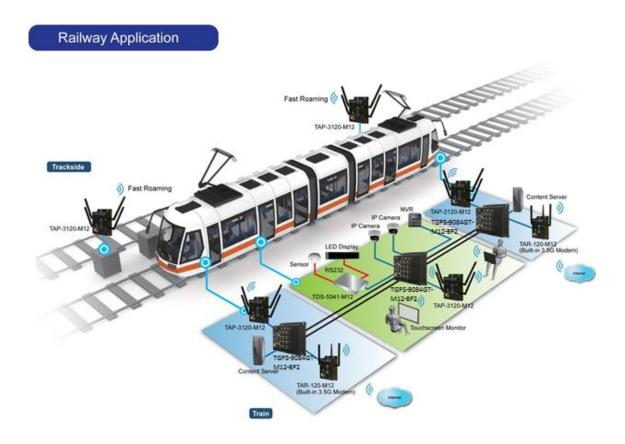


Introduction

ORing's Transporter[™] series managed Ethernet switches are designed for industrial applications such as rolling stock, vehicle, and railway. The TGPS-9084GT-M12, which is compliant with the EN50155 standard, is a managed Gigabit Redundant Ring Ethernet switch with 8x10/100/1000Base-T(X) P.S.E. ports and 4x10/100/1000Base-T(X) ports which is specifically designed for the toughest and fully compliant with EN50155 requirement. The switch support Ethernet Redundancy protocol, **O-Ring** (recovery time < 30ms over 250 units of connection), Open-Ring, O-Chain, MRP and MSTP (RSTP/STP compatible) can protect your mission-critical applications from network interruptions or temporary malfunctions with its fast recovery technology. It is specifically designed for the toughest industrial environments. TGPS-9084GT-M12 EN50155 Ethernet switch uses M12 connectors to ensure tight, robust connections, and guarantee reliable operation against environmental disturbances, such as vibration and shock. TGPS-9084GT-M12 also support Power over Ethernet, a system to transmit electrical power up to 30 watts, along with data, to remote devices over standard twisted-pair cable in an Ethernet network. Each TGPS-9084GT-M12 switch has 8x10/100/1000Base-T(X) P.S.E. (Power Sourcing Equipment) ports. P.S.E. is a device (switch or hub for instance) that will provide power in a PoE connection. TGPS-9084GT-M12-BP2 includes 2 sets of bypass ports that protect the network from failures and Network maintenance by ensuring network integrity during power loss. And support wide operating temperature from -40 °C. TGPS-9084GT-M12 can also be managed centralized and convenient by Open-Vision, Except the Web-based interface, Telnet and console (CLI) configuration. Therefore, the switch is one of the most reliable choice for highly-managed and Ethernet application.

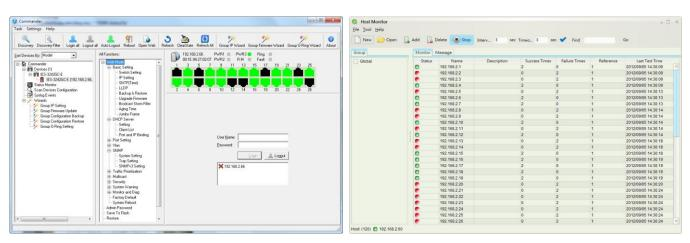
- <u>O-Ring</u>: O-Ring is ORing's proprietary redundant ring technology, with recovery time of less 30 milliseconds and up to 250 nodes. The O-Ring redundant ring technology can protect mission-critical application from network interruptions or temporary malfunction with its fast recover technology.
- Open-Ring: Open-Ring is an enhanced redundant technology that makes ORing's switches compatible with other
 vendor's proprietary redundant ring technologies. It enables ORing's switches to form a single ring with other
 vendor's switch. In cases where the ring is setup using proprietary technology, ORing offers a compatibility service
 where ORing can make its switches compatible with your particular network requirements.
- O-Chain: O-Chain is the revolutionary network redundancy technology that provides the add-on network redundancy topology for any backbone network, O-Chain allows multiple redundant network rings of different redundancy protocols to join and function together as a larger and more robust compound network topology. O-Chain providing ease-of-use while maximizing fault-recovery swiftness, flexibility, compatibility, and cost-effectiveness in one set of network redundancy topology.
- MRP: Media Redundancy Protocol (MRP) is a data network protocol standardized by the IEC 62439-2. It allows
 rings of Ethernet switches to overcome any single failure with recovery time much faster than achievable with
 Spanning Tree Protocol.
- IP-based Bandwidth Management: The switch provide advanced IP-based bandwidth management which can limit
 the maximum bandwidth for each IP device. User can configure IP camera and NVR with more bandwidth and limit
 other device bandwidth.
- Application-Based QoS: The switch also support application-based QoS. Application-based QoS can set highest priority for data stream according to TCP/UDP port number.
- <u>Device Binding Function</u>: ORing special Device Binding function can only permit allowed IP address with MAC address to access the network. Hacker cannot access the IP surveillance network without permission. It can avoid hacker from stealing video privacy data and attacking IP camera, NVR and controllers.
- Advanced DOS/DDOS Auto Prevention: The switch also provided advanced DOS/DDOS auto prevention. If there is any IP flow become big in short time, the switch will lock the source IP address for certain time to prevent the attack. It's hardware based prevention so it can prevent DOS/DDOS attack immediately and completely.
- <u>IEEE 1588v2 Technology</u>: The IEEE 1588v2 technology can fulfill precision time synchronization requirements for protection and control applications.
- Modbus TCP: This is a Modbus variant used for communications over TCP/IP networks.

• IEEE 802.3az Energy-Efficient Ethernet: This is a set of enhancements to the twisted-pair and backplane Ethernet family of networking standards that will allow for less power consumption during periods of low data activity. The intention was to reduce power consumption by 50% or more.

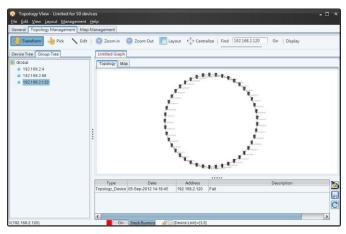


Open-Vision

ORing's switches are intelligent switches. Different from other traditional redundant switches, ORing provides a set of Windows utility (Open-Vision) for user to manage and monitor all of industrial Ethernet switches on the industrial network.



Commander Host Monitor



Topology View

Pin Definition

10/100/1000Base-T(X) M12 port



M12 Pin Definition		
Pin No.	Description	
#1	BI_DC+	
#2	BI_DD+	
#3	BI_DD-	
#4	BI_DA-	
#5	BI_DB+	
#6	BI_DA+	
#7	BI_DC-	
#8	BI_DB-	

• 10/100/1000Base-T(X) P.S.E. M12 port

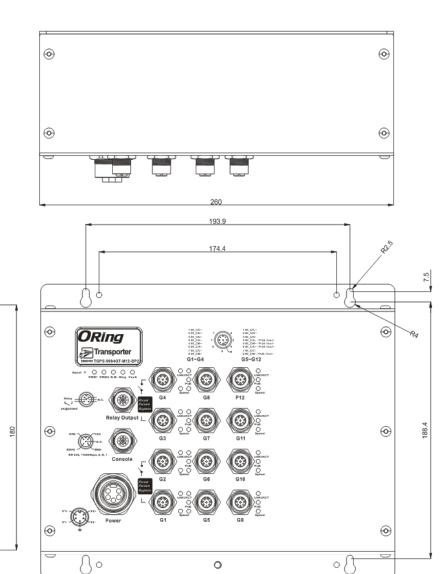
M12 Pin Definition		
Description		
BI_DC+		
BI_DD+		
BI_DD-		
BI_DA- with PoE Vout+		
BI_DB+ with PoE Vout-		
BI_DA+ with PoE Vout+		
BI_DC-		
BI_DB- with PoE Vout-		

Dimension

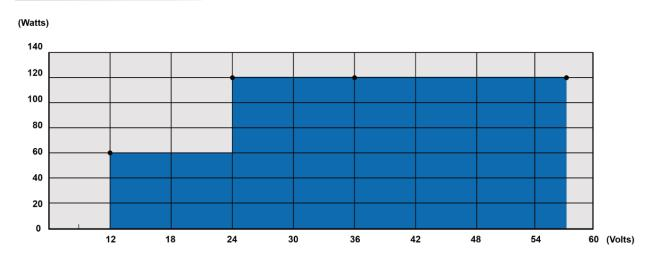
 Model: TGPS-9084GT-M12-BP2

Unit: mm

216



PoE Power Distribution



Specifications

ORing Switch Model	TGPS-9084GT-M12	TGPS-9084GT-M12-24V	TGPS-9084GT-M12-BP2	TGPS-9084GT-M12-BP2-24V
Physical Ports				
10/100/1000Base-T(X) with P.S.E. Ports in M12 Auto MDI/MDIX	8 (8-pin A-coding)			
10/100/1000Base-T(X) Ports in M12	4 (8-ni	n A-coding)	4 (8-pin A-coding with	2 x bypass function included)
Auto MDI/MDIX	4 (0 pi	n A county	4 (o pin A county with	z x bypass ranction included)
Technology		_		
Ethernet Standards	IEEE 802.3 for 10Base-T IEEE 802.3u for 100Base-TX IEEE 802.3ab for 1000Base-T IEEE 802.3x for Flow control IEEE 802.3ad for LACP (Link Aggregation Control Protocol) IEEE 802.1p for COS (Class of Service) IEEE 802.1Q for VLAN Tagging IEEE 802.1w for RSTP (Rapid Spanning Tree Protocol)			
	IEEE 802.1s for MSTP (Multiple Spanning Tree Protocol) IEEE 802.1x for Authentication IEEE 802.1AB for LLDP (Link Layer Discovery Protocol) IEEE 802.3at PoE specification (up to 30 Watts per port for P.S.E.)			
MAC Table	8k			
Priority Queues	8			
Processing	Store-and-Forward			
Switch Properties	Switching latency: 7 us Switching bandwidth: 24Gbps Max. Number of Available VLANs: 256 IGMP multicast groups: 128 for each VLAN Port rate limiting: User Define			
Jumbo frame	Up to 9.6K Bytes			
Security Features	Enable/disable ports, MAC based port security Port based network access control (802.1x) VLAN (802.1Q) to segregate and secure network traffic Radius centralized password management SNMPv3 encrypted authentication and access security Https / SSH enhance network security			
Software Features	STP/RSTP/MSTP (IEEE 802.1D/w/s) Redundant Ring (O-Ring) with recovery time less than 30ms over 250 units TOS/Diffserv supported Quality of Service (802.1p) for real-time traffic VLAN (802.1Q) with VLAN tagging and GVRP supported IGMP Snooping IP-based bandwidth management Application-based QoS management DOS/DDOS auto prevention Port configuration, status, statistics, monitoring, security DHCP Server/Client/Relay SMTP Client Modbus TCP			
Network Redundancy	O-Ring Open-Ring O-Chain MRP MSTP (RSTP/STP compatible)			
RS-232 Serial Console Port	RS-232 in 5-pin M12 connector with console cable. 115200bps, 8, N, 1			
LED Indicators	· 			
Power Indicator (PWR)	Green: Power LED x 2			
Ring Master Indicator (R.M.)	Green: Indicates that the system is operating in O-Ring Master mode			
O-Ring Indicator (Ring)	Green : Indicates that the system operating in O-Ring mode Green Blinking : Indicates that the Ring is broken.			
Fault Indicator (Fault)	Amber : Indicate unexpected event occurred			
	Top Green LED for port Link/Act indicator.			

Port Indicator	Middle Green LED for Po	E enable indicator		
	Bottom dual color LED for Ethernet speed indicator : Green LED for 1000Mbps, Amber for 100Mbps, Off for			
		·		
	10Mbps			
	Top Green LED for Link/	Act indicator		
10/100/1000Base-T(X) M12 Port Indicator	Bottom dual color LED f	or Ethernet speed indicator	: Green LED for 1000Mbps,	Amber for 100Mbps, Off for
Hulcatoi	10Mbps			
	томорѕ			
Fault contact				
Relay	Relay output to carry ca	pacity of 3A at 24VDC on M1	12 connector (A-coding)	
Power				
	Dual DC inputs.	Dual DC inputs. 24	Dual DC inputs.	Dual DC inputs. 24
Redundant Input power	50~57VDC on 5-pin	(12~57VDC) VDC on	50~57VDC on 5-pin M23	(12~57VDC) VDC on 5-pin
	M22	5-pin M23 connector		M23 connector
	M23 connector 18 Watts (power	23 Watts (power	connector 18 Watts (power	23 Watts (power
Power consumption (Typ.)	consumption of P.S.E.	consumption of P.S.E. is	consumption of P.S.E. is	consumption of P.S.E. is
	is not included)	not included)	not included)	not included)
Total PoE Output Power	240 Watts	60 Watts (12~24VDC) / 120 Watts (24~57VDC)	240 Watts	60 Watts (12~24VDC) / 120 Watts (24~57VDC)
Overload current protection	Present	120 Watts (21 37 000)		120 Watts (21 37 450)
Reverse Polarity Protection	Present			
Physical Characteristic				
Enclosure	IP-30			
Dimension (W x D x H)	260 (W) x 91.3 (D) x216	5 (H) mm		
Weight (g)	2240 g	2356 g	2262 g	2378 g
Environmental				
Storage Temperature	-40 to 85°C (-40 to 185°	'F)		
Operating Temperature	-40 to 70°C (-40 to 158°	· PF)		
Operating Humidity	5% to 95% Non-conden			
Regulatory Approvals	370 to 3370 Non condens	Silig		
	FOC D . A.F. CYCDD (FAM		NEGACIA CON ENEGALA ENEGA	24.4
EMI	FCC Part 15, CISPR (EN55022) class A, EN50155 (EN50121-3-2, EN55011, EN50121-4) EN61000-4-2 (ESD)			
	EN61000-4-2 (LSD) EN61000-4-3 (RS),			
	EN61000-4-4 (EFT),			
EMS	EN61000-4-5 (Surge),			
	EN61000-4-6 (CS),			
	EN61000-4-8,			
Charle	EN61000-4-11 IFC60068-2-27			
Shock Free Fall	IEC60068-2-27 IEC60068-2-32			
Vibration	IEC60068-2-32			
Safety	EN60950-1			
·				
Warranty	5 years			

Ordering Information



Code Definition	10/100/1000Base-T(X) P.S.E. Port Number	Additional Port Number	Additio	onal Port Type	Bypass Function
Option	- 08 : 8 ports	- 4 : 4 ports	-GT: ports	10/100/1000Base-T(X)	- BP2: 2xbypass function included

	Model Name	Description
Available	TGPS-9084GT-M12	EN50155 12-port managed Gigabit PoE Ethernet switch with 8x10/100/1000Base-T(X)
Model	1010 300401 11112	P.S.E. ports and 4x10/100/1000Base-T(X), M12 connector
	TGPS-9084GT-M12-24V	EN50155 12-port managed Gigabit PoE Ethernet switch with 8x10/100/1000Base-T(X)
		P.S.E. ports and 4x10/100/1000Base-T(X), M12 connector, 24VDC power inputs
	TGPS-9084GT-M12-BP2	EN50155 12-port managed Gigabit PoE Ethernet switch with 8x10/100/1000Base-T(X)
		P.S.E. ports and 4x10/100/1000Base-T(X), M12 connector and 2xbypass included
		EN50155 12-port managed Gigabit PoE Ethernet switch with 8x10/100/1000Base-T(X)
	TGPS-9084GT-M12-BP2-24V	P.S.E. ports and 4x10/100/1000Base-T(X), M12 connector and 2xbypass included, 24VDC
		power inputs

Packing List

• TGPS-9084GT-M12 x 1

ORing Tool CD x 1

Quick Installation Guide x 1

Optional Accessories

Open-Vision M500 : Powerful Network

M12C: M12 cable accessories

Management Windows Utility Suit, 500 IP devices