

IAP-620 / IAP-620+

Industrial IEEE 802.11 a/b/g/n wireless access point with 2x10/100Base-T(X)

Features

- High Speed Air Connectivity: WLAN interface support up to 300 Mbps link speed
- Highly Security Capability: WEP/WPA/WPA-PSK(TKIP,AES)/ WPA2/WPA2-PSK(TKIP,AES)/802.1X Authentication supported
- Support X-Roaming < 100 ms</p>
- Support wireless load balance
- Support AP/Client/Bridge/AP-Client Mode
- Switch Mode Supported: Daisy Chain support to reduce usage of switch ports
- Dual redundant Ethernet port support redundant mode (Recovery time < 10ms)
- Secured Management by HTTPs
- Wireless connecting status monitoring
- Event Warning by Syslog, Email, SNMP Trap, Relay and Beeper
- > 1KV isolation for PoE P.D. port of IAP-620+
- Rigid IP-30 housing design
- DIN-Rail and Wall-mount enabled

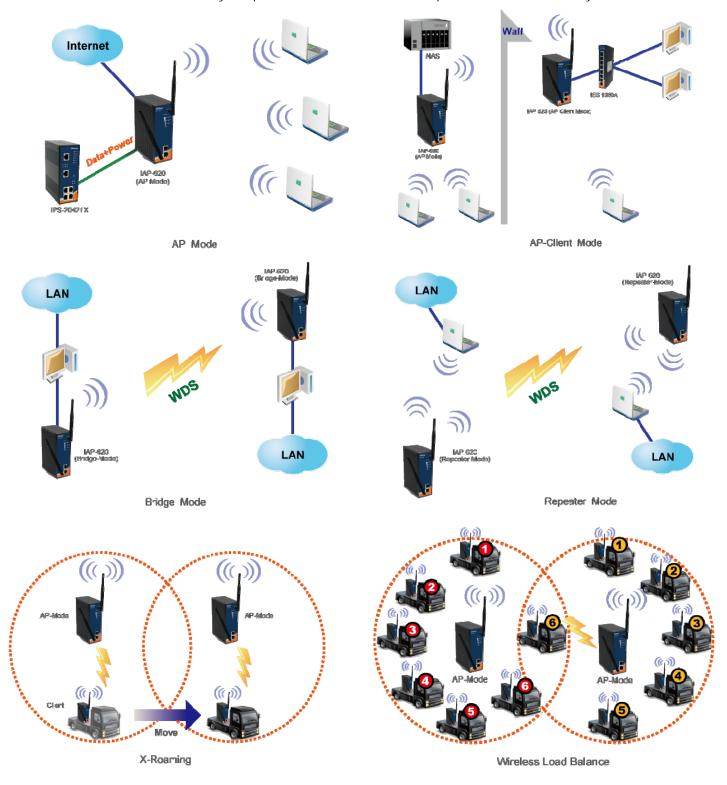


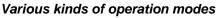
Introduction

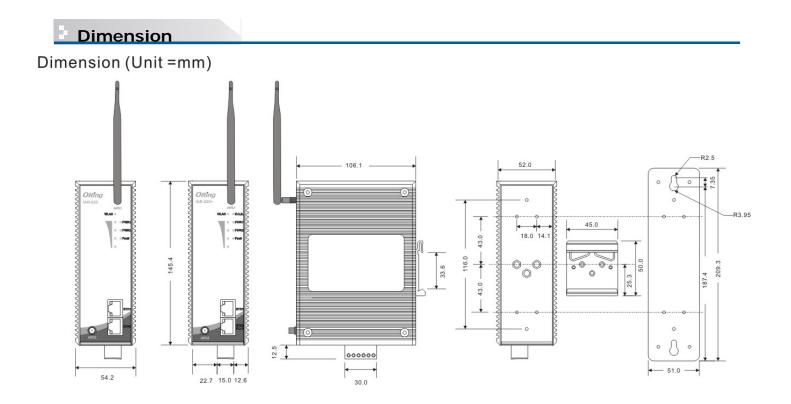
IAP-620 / IAP-620+ series are reliable 802.11 a/b/g/n WLAN Access Point with 2 ports LAN. It supports 802.1X and MAC filters for security control. It can be configured to operate in AP/Bridge/Repeater/AP-Client mode. You are able to configure IAP-620 / IAP-620+ series by WEB interface via LAN port or WLAN interface. IAP-620 / IAP-620+ series provide dual Ethernet ports in switch mode, so that you can use Daisy Chain to reduce the usage of Ethernet switch ports. In addition, IAP-620+ also provides P.D. feature on ETH2 which is fully compliant with IEEE802.3af PoE P.D. specification. Therefore, IAP-620 / IAP-620+ series are one of the best communication solutions for wireless applications on the industrial network.

Application

In practical operation of wireless access point, Windows utility (Open-Vision) is supported. This utility is very helpful for you to search and configure IP of access point on the industrial network. In addition, the wireless access point support various kinds of operation modes include AP/ Bridge/Repeater/AP-Client mode. IAP-620 / IAP-620+ series also support PoE P.D. feature to extend the layout up to 100 meters. You can build up the wireless network easily.







Specifications


ORing WLAN Access Point Model	IAP-620	IAP-620+
Physical Ports		
10/100 Base-T(X) Ports in		
RJ45	2	
Auto MDI/MDIX		
		Present at ETH2
PoE P.D. port		Fully compliant with IEEE 802.3af
	_	Power Device specification
	-	Over load & short circuit protection
		Isolation Voltage: 1000 VDC min.
		Isolation Resistance : 10 ⁸ ohms min
WLAN interface		
Operating Mode	AP/Bridge/Client/AP-Client	
Antenna Connector	2 x External reverse SMA-type antenna connector	
Radio Frequency Type	OFDM, DSSS	
	IEEE802.11a/n: OFDM with BPSK, QPSK, 16QAM, 64QAM	
Modulation	IEEE802.11b: CCK, DQPSK, DBPSK	
	IEEE802.11g/n: OFDM with BPSK, QPSK, 16QAM, 64QAM	
	America / FCC:	
	2.412~2.462 GHz (11 channels)	
Frequency Band	5.180~5.240 GHz & 5.745~5.825 GHz (9 channels)	
	Europe CE / ETSI:	
	2.412~2.472 GHz (13 channels)	

	5.180~5.240 GHz (4 channels)	
Japan(JP):		
	2.412~2.484 GHz (13 channels) 5.180~5.240 GHz (4 channels)	
	Canada(CA):	
	2.412~2.462 GHz (11 channels)	
	5.180~5.825 GHz (21 channels)	
	802.11b: 1/2/5.5/11 Mbps	
Transmission Rate	802.11a/g: 6/9/12/18/24/36/48/54 Mbps	
	802.11n(40MHz): UP to 300 Mbps	
	802.11a: 13dBm ±1.5dBm	
	802.11b: 16dBm ±1.5dBm	
	802.11g: 14dBm ±1.5dBm	
Transmit Power	802.11n(2.4G@20MHz): 13dBm ±1.5dBm	
	802.11n(2.4G@40MHz): 12dBm ±1.5dBm	
	802.11n(5G@20MHz): 12dBm ±1.5dBm	
	802.11n(5G@40MHz): 12dBm ±1.5dBm	
	802.11a: -68dBm ±2dBm@54Mbps	
	802.11b: -82dBm ±2dBm@11Mbps	
	$802.11g: -68dBm \pm 2dBm@54Mbps$	
Receiver Sensitivity	802.11g66dbiii ±2dbiii@54Mbps 802.11n(2.4G@20MHz,MCS15): -64dBm ±2dBm	
	$802.11n(2.4G@40MHz,MCS15): -64dBm \pm 2dBm$ $802.11n(2.4G@40MHz,MCS15): -60dBm \pm 2dBm$	
	802.11n(5G@20MHz,MCS15): -64dBm ±2dBm	
	802.11n(5G@40MHz,MCS15): -60dBm ±2dBm	
	WEP: (64-bit, 128-bit key supported)	
	WPA/WPA2:802.11i (WEP and AES encryption)	
Encryption Security	WPA-PSK (256-bit key pre-shared key supported)	
	802.1X Authentication supported	
	TKIP encryption	
Wireless Security	SSID broadcast disable and enable	
Protocol Support		
Protocol	ARP, BOOTP, DHCP, DNS, HTTP, IP, ICMP, SNTP, TCP, UDP, 802.1X, SNMP, STP	
LED indicators		
	PWR 1(2)(PoE) / Ready:	
Power indicator	Red On: Power is on and booting up.	
	Green On: Power is on and functioning Normally.	
10/100Base-T(X) RJ45 port indicator	Green for port Link/Act at 100Mbps. Amber for port Link/Act at 10Mbps.	
	WLAN Link /ACT: Green: Link, Orange: Poor signal	
WLAN LEDs	Green for WLAN Strength: 1<25%, 2<50%, 3<75%, 4<100%	
Fault	Red: Ethernet link down or power down	
Fault contact		
Relay	Relay output to carry capacity of 1A at 24VDC	
Power		
Redundant Input power	Dual DC inputs. 12~48VDC on 6-pin terminal block	
Power consumption (Typ.)	6 Watts	
Overload current protection	Present	
Reverse polarity protection	Present	
Physical Characteristic		
Enclosure	IP-30	
210103010		

Dimension (W x D x H)	54.1(W)x106.1(D)x145.4(H) mm (2.13x4.18x5.72 inch.)	
Weight (g)	800 g	804 g
Environmental		
Storage Temperature	-40 to 85°C (-40 to 185°F)	
Operating Temperature	-10 to 60°C (14 to 140°F)	
Operating Humidity	5% to 95% Non-condensing	
Regulatory approvals		
EMI	FCC Part 15, CISPR (EN55022) class A	
EMC	EN61000-4-2 (ESD), EN61000-4-3 (RS), EN61000-4-4 (EFT), EN61000-4-5	
EMS	(Surge), EN61000-4-6 (CS), EN61000-4-8, EN61000-4-11	
Shock	IEC60068-2-27	
Free Fall	IEC60068-2-32	
Vibration	IEC60068-2-6	
Safety	EN60950-1	
MTBF (Hours)		
(MIL-HDBK-217F2, GB, GC,	352,982	352,594
25°C)		
Warranty	3 years	

Ordering Information

- 6: 802.11 a/b/g/n



	Model Name	Description
Available Model	IAP-620_US	Industrial IEEE 802.11 a/b/g/n wireless access point with 2x10/100Base-T(X), US band
	IAP-620_EU	Industrial IEEE 802.11 a/b/g/n wireless access point with 2x10/100Base-T(X), EU band
	IAP-620_JP	Industrial IEEE 802.11 a/b/g/n wireless access point with 2x10/100Base-T(X), JP band
	IAP-620_CA	Industrial IEEE 802.11 a/b/g/n wireless access point with 2x10/100Base-T(X), CA band
	IAP-620+_US	Industrial IEEE 802.11 a/b/g/n wireless access point with 2x10/100Base-T(X), 1-port PoE P.D., US band
	IAP-620+_EU	Industrial IEEE 802.11 a/b/g/n wireless access point with 2x10/100Base-T(X), 1-port PoE P.D., EU band
	IAP-620+_JP	Industrial IEEE 802.11 a/b/g/n wireless access point with 2x10/100Base-T(X), 1-port PoE P.D., JP band
	IAP-620+_CA	Industrial IEEE 802.11 a/b/g/n wireless access point with 2x10/100Base-T(X), 1-port PoE P.D., CA band

Packing List

- IAP-620/620+ x 1
- Antenna x 2

CD x 1

•

.

- Din-Rail Kit x 1
- Quick Installation Guide x 1
- Wall-Mount Kit x 1

Optional Accessories

- DR-45 series : 45 Watts power supply
- DR-120 series : 120 Watts power supply
- RF Antenna Base (Magnetic) series
- RF Surge Protector

- DR-75 series : 75 Watts power supply
- WLAN RF Antenna (Omni-directional) series
- RF Cable series